

Investor Conference of 2024

2025.04.08

Stock Symbol: 9917

Keynote Speaker: 林建涵



Disclaimer

- The contents of this presentation have been prepared in accordance with the reviewed financial statements, and the financial statements have been prepared in accordance with IFRS, and the complete contents and data are based on the financial statements.
- The actual results of operations, financial conditions and statements of cash flow of the Company in the future may differ from the forecasted information.
 This may be due to a variety of known or unknown risks or uncertainties.
- Except as required by law, the Company is not obligated to proactively update the presentation of its future outlook in response to the generation of new information or the occurrence of future events.



Agenda

- Financial Results and Revenue of 2024
- **Operational Focus and Business Outlook of 2025**
- **03** Q&A

Food, Medicine, Housing, Transportation, Entertainment through Taiwan Secom



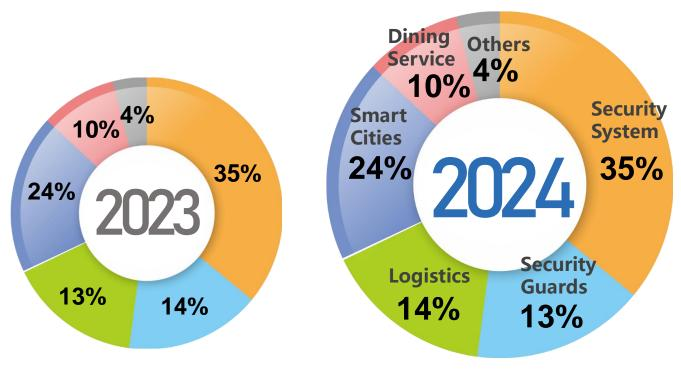


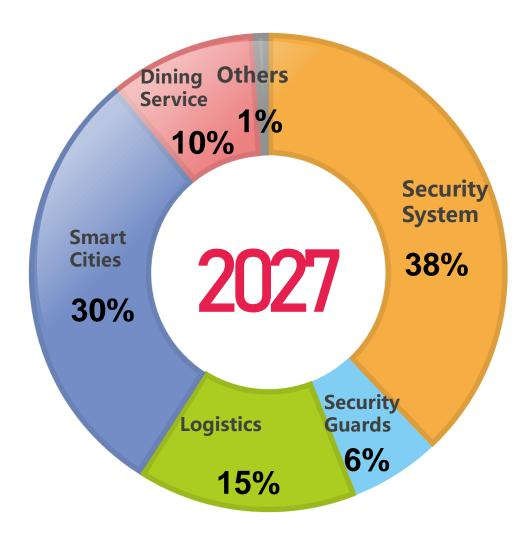


Revenue from Five Departments of Taiwan Secom



Revenue Distribution





Revenue Share of 2024





Financial Results of 2024

Revenue, Gross Profit, Operating Profit, and Net Profit Margin all Increased



Income Statements

Unit: NT\$ M

	2024	2023	Yo	
Revenue	17,859	17,074	785	+4.60% 🕇
Gross Profit	5,816	5,578	237	+4.26% 👚
Gross Margin	33%	33%		0%
Operating Expenses	2,950	2,938	12	+0.39%
Operating Expenses Rate	17%	17%		0%
Operating Income	2,866	2,640	226	+8.55% 👚
Operating Margin	16%	16%		0%
Net Income	2,893	2,622	271	+10.34% 👚
Net Profit Margin	16%	15%		1%

Balance Sheets



Unit: NT\$ M

	2024.12.31	2023.12.31	YoY
Cash and Cash Equivalents	5,460	4,690	+16%
Financial assets measured at amortized cost, non-current	4,942	4,482	+10%
Property, Plant and Equipment	9,889	9,481	+4%
Total Assets	28,265	26,860	+5%
Long-term & Short-term Loans	6,369	5,093	+25%
Capital	4,512	4,512	+0%
Total Liabilities	14,778	13,798	+7%
Total Equity	13,486	13,062	+3%

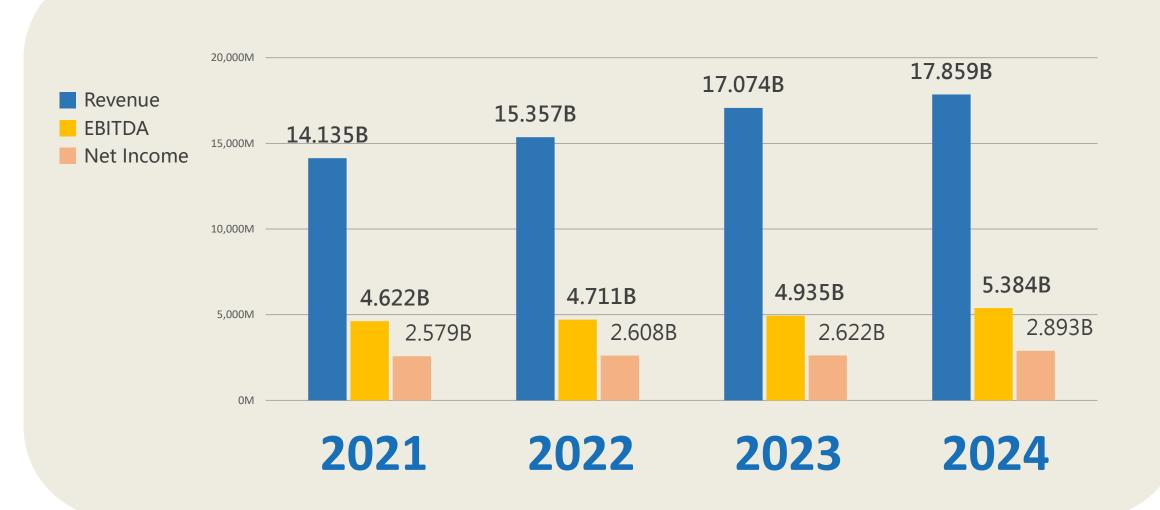
Enterprise Value





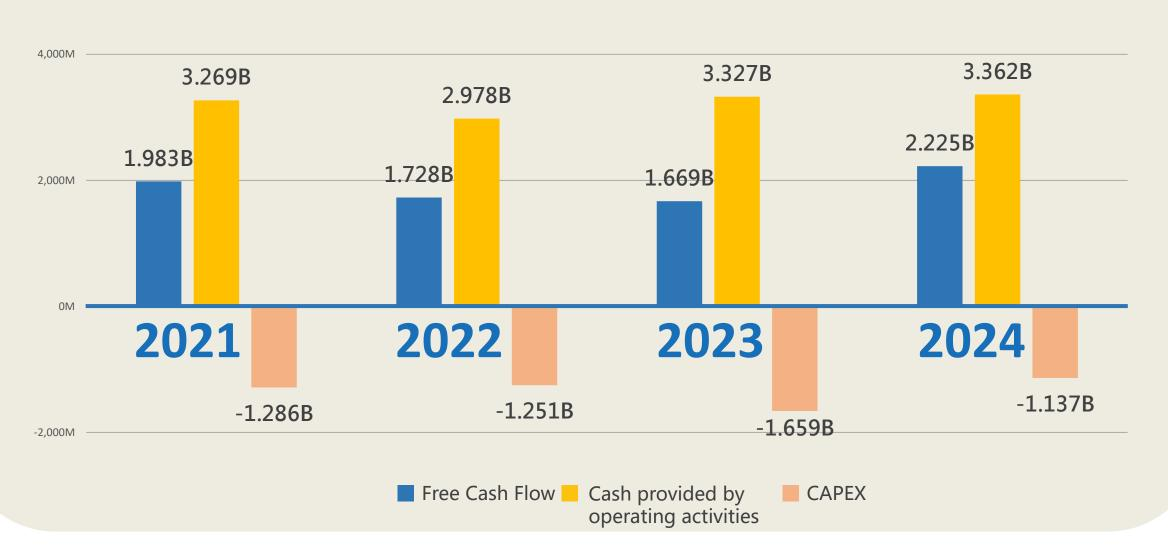
Revenue and Profitability





Cash Flow

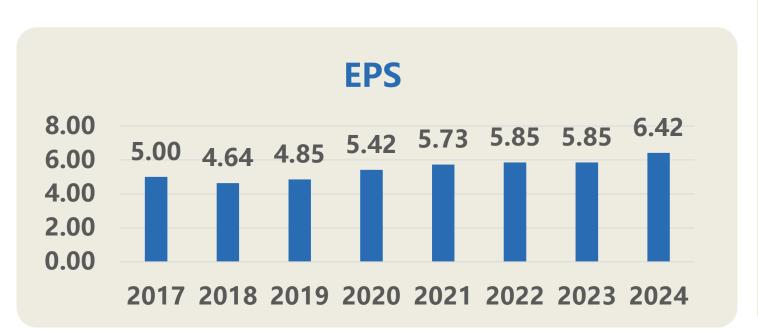


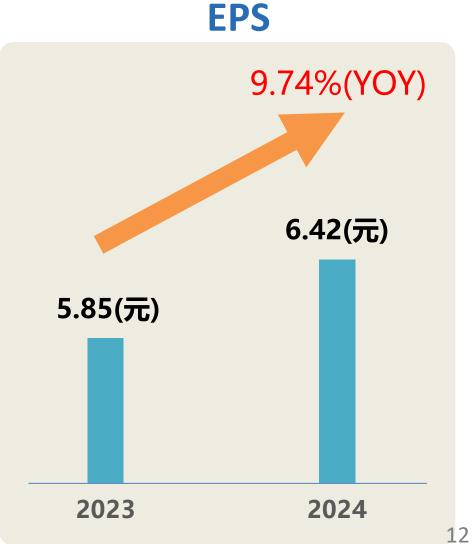


High Dividend Payout Ratio



Year	2017	2018	2019	2020	2021	2022	2023	2024
Cash	4.0	4.0	4.0	5.0	5.0	5.0	5.2	5.2
Yield (%)	4.5	4.5	4.6	5.8	5.3	4.9	4.7	4.2
Pay Out Ratio (%)	80.0	86.2	82.5	92.3	87.3	85.5	88.9	81.0





Three Highlights in Departments



Unit: NT\$ M

Departments	2024	%	2023	%	YoY	
Security System	6,297	35%	6,040	35%	257	4% 🕇
Logistics (Logistics/Money Transportation)	2,498	14%	2,362	14%	136	6% 🕇
Smart City	4,206	24%	4,127	24%	79	2% 👚



Security System with Three Major Added Value Services. Save custom's money.











Demand for cash management continues to rise



12

BRANCH OFFICE



300⁺

CASH CARRIER





8,000⁺

CLIENT



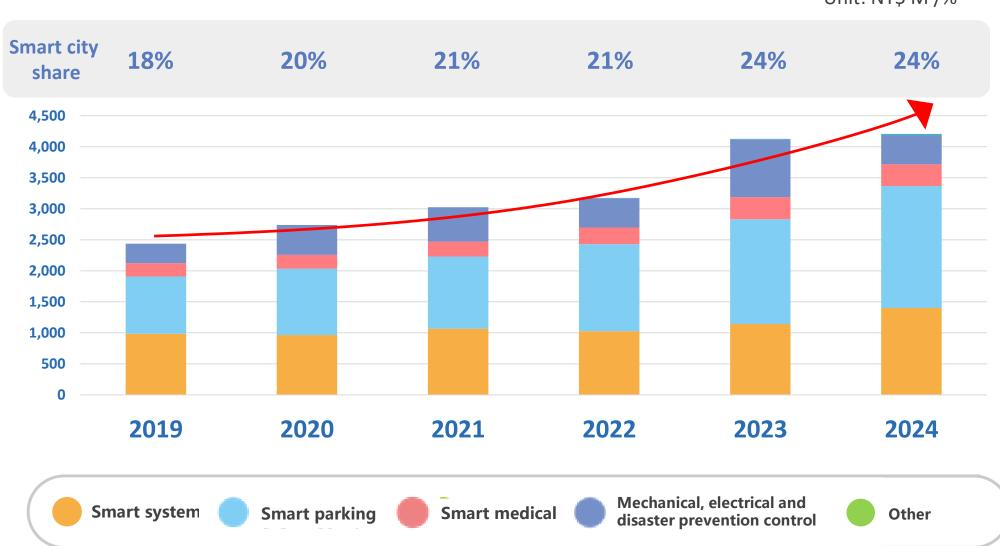
11.000*



Smart city revenue growth trends



Unit: NT\$ M /%



Outlook for 2025

1. Low Altitude Airspace Economy

Drone solutions: Patrol, Security, Fire Protection



- 1. Responding to manpower shortage
- 2. Helping companies keep construction sites safe









Taiwan Secom Drone integration platform cooperates with the government



Taiwan Secom

無人機服務特點

定時自主巡檢

能依預設時間與路徑自動巡檢,維護 場地安全

資料收集AI分析

提供視覺數據支援, 監控、檢測或紀錄方 面都能達到高效率



能快速運送物品, 提高物流效率



影像紀錄航拍

透過人工智慧精確解析無人機收集的數據,提供即時決策



Outlook for 2025 2.Smart Security

Al image recognition combined with tech-patrol still has strong market demand



Al virtual guard

Al security inspection robot


Al image recognition



Assist company to reduce operating costs and reduce labor costs



Automatically detect and track suspicious persons to improve security protection



Intelligent management improves corporate efficiency

Three major applications of Al

Outlook for 2025

3. Park. Port Application

Port Park Application [Ship Al Identification and Intelligent Tracking and Monitoring System] Won the [Smart City Innovation Application Award-Smart Transportation Award]









[Ship Al Identification and Intelligent Tracking and Monitoring System] Won the [Smart City Innovation Application Award]




innovative Application Award

2025

2025智慧城市 創新應用獎

港區船舶AI辨識與智慧追蹤監控系統

- ① AI辨識技術分析船舶種類與24小時監控
- 2 AI自動呼叫與追蹤目標船舶
- 3 AIS系統結合PTZ攝影機進行船舶追蹤
- 4 AIS數據整合與違規行為判斷
- 5 即時船舶資訊的OSD顯示與警示



Outlook for 2025

中保科技 SECOM

Three major services make demand grow


1. Low Altitude
Airspace Economy

2. Smart Security

3. Park.Port Application









永續、領航、新未來 WE ARE THE FUTURE