



2023.08.30

Ticker Symbol: 9917







Disclaimer

- The contents of this presentation have been prepared in accordance with the reviewed financial statements, and the financial statements have been prepared in accordance with IFRS, and the complete contents and data are based on the financial statements.
- The actual results of operations, financial conditions and statements of cash flow of the Company in the future may differ from the forecasted information.
 This may be due to a variety of known or unknown risks or uncertainties.
- Except as required by law, the Company is not obligated to proactively update the presentation of its future outlook in response to the generation of new information or the occurrence of future events.





AGENDA

Agenda

- **Welcome Remarks**
- **102** Financial Results
- **03** Business Outlook
- 04 Q&A





集團簡介



Established in 1977



Listed on TWSE in 1993
TICKER: 9917



Market Value NT\$49.4B (31 JUL 23)



Total Revenue more than NT\$15.3B
On 2022



Over 30 Affiliated Companies across the Group



Served more than 700,000 Customers

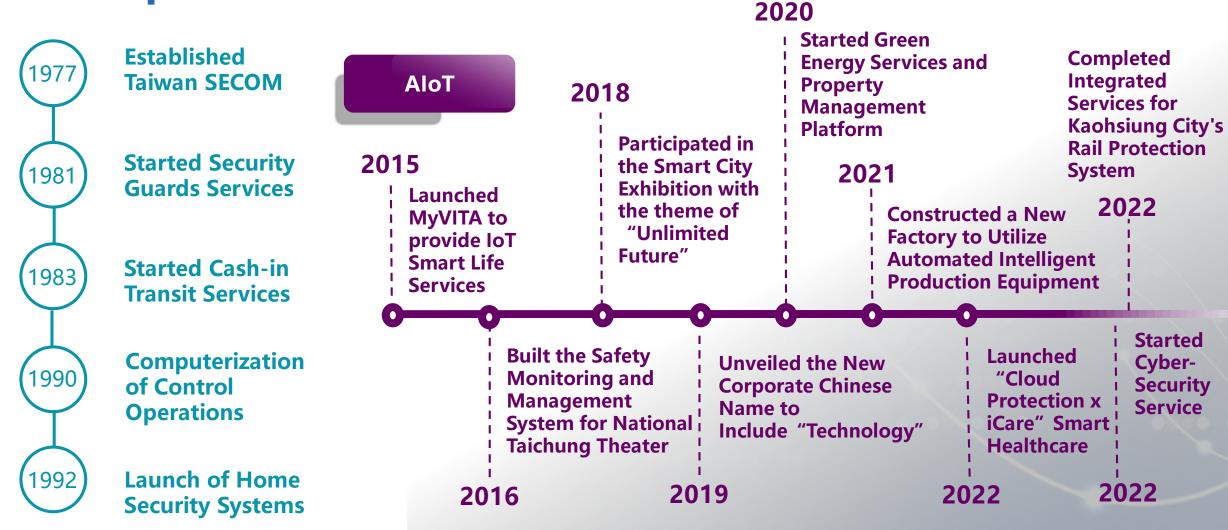


Over Employees across the Group





Development Timeline







Status of Competitions

System Integrator

Telecommunication

IoT Device Company

Small Security Company







TAIWAN SECOM GROUP

Smart Business

中原科技 SECOM







MyCaSa 中興保全智慧宇管







Smart Cities / Smart Building













Goldsun Express

Goldsun Building
Materials

RAIXIN Raixin Co., Ltd.



Sunseap Solutions

Leebao Security

Titan-Star International













Brightron Technology and Engineering Bao-Hong Technology Co., Ltd.

Smart Home / Smart Personal















Drama Entertainment

AED /

Chung Hsing E-Guard





G.Life



Charity













Service Capacities



Number of Served Customers more than 700,000 all over the Group

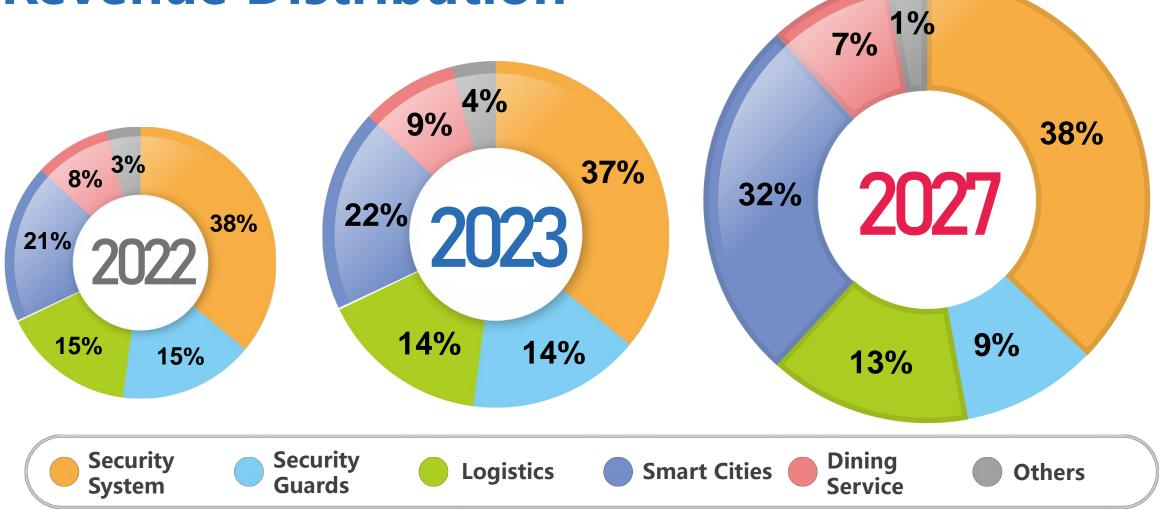


Focus Areas	Service Entities	Customers
Business Security	Taiwan SECOM Leebao Security Gowin Building Management Kuohsing & Goyun Security Goldsun Express & Logistics	260,000
Residential Security	Taiwan SECOM G.Life of Epic Technology Transasia Catering Services Living Plus Food & Beverage Golden Harvest Food	190,000
Al Smart Cities	Taiwan SECOM Gowin Smart Parking Lee Way AED & Healthcare Brightron Mechatronics, Fire Protection, Disaster Prevention	250,000





Revenue Distribution

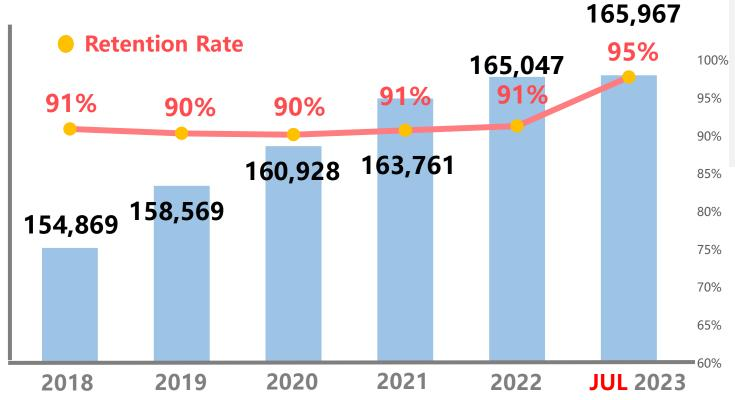




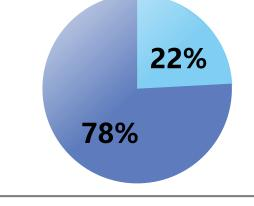


Security System Services

Number of Rental Customers



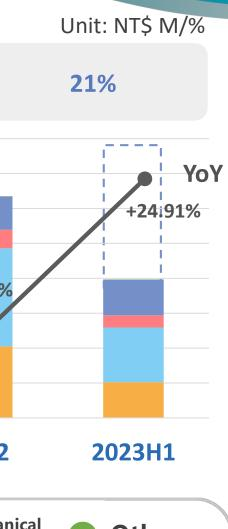
Year	2021	2022	2023
Commercial Clients	125,295	127,673	129,293
Commercial ASP	2,486	2,496	2,508
Residential Clients	38,466	37,374	36,674
Residential ASP	1,929	1,959	1,991

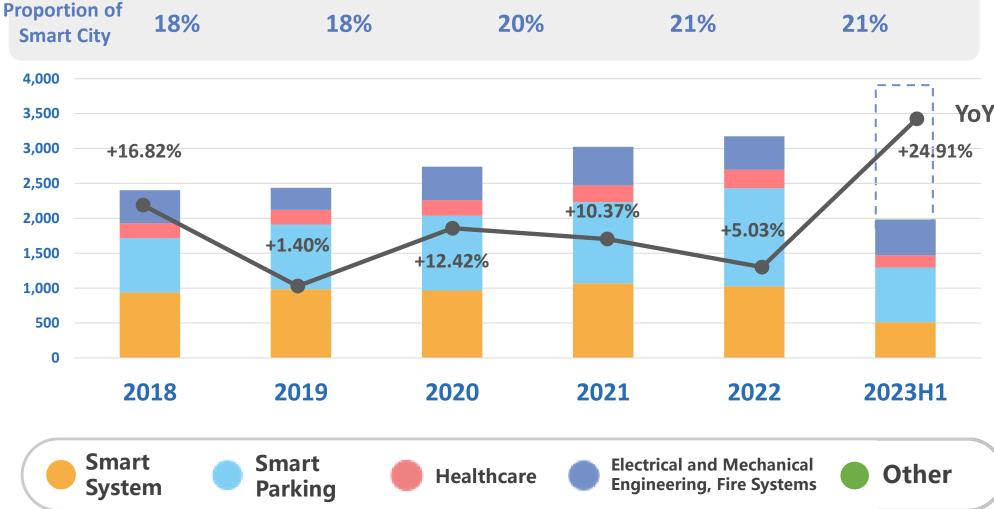






Revenue Trend of Smart City









Q2 2023 Financial Results

- Financial Statements
- Key Financial Indicators
- Dividend Policy





Consolidated Income Statements

Unit: NT\$ M

	2Q23	1Q23	2Q22	QoQ	YoY
Revenue	4,270	4,067	3,792	+4.99%	+12.62%
Gross Profit	1,400	1,347	1,213	+3.90%	+15.38%
Gross Margin	32.79%	33.13%	32.00%	-0.34 <i>ppts</i>	+0.79 ppts
Operating Expenses	725	671	643	+8.08%	+12.85%
Operating Expenses Rate	16.98%	16.50%	16.95%	+0.49 <i>ppts</i>	+0.04 <i>ppts</i>
Operating Profit	675	676	571	-0.24%	+18.23%
Operating Margin	15.80%	16.63%	15.05%	-0.83 <i>ppts</i>	+0.75 <i>ppts</i>
Net Profit	654	613	566	+6.64%	+15.46%
Net Profit Margin	15.30%	15.07%	14.93%	+0.24 <i>ppts</i>	+0.38 <i>ppts</i>
EPS (NT\$ Dollar)	1.46	1.37	1.28	+6.57%	+14.06%





Consolidated Balance Sheets

Unit: NT\$ M

	2023 06.31	%	2023 03.31	%	2022 06.30	%	QoQ	YoY
Cash and Cash Equivalents	5,259	20%	5,994	20%	4,676	19%	-12%	+12%
Investments accounted for using equity method	4,158	16%	4,393	16%	4,224	17%	-5%	-2%
Property, Plant and Equipment	8,884	33%	8,796	34%	7,471	30%	+1%	+19%
Total Assets	26,570		26,967		24,899		-1%	+7%
Long-term & Short-term Loans	4,874	18%	4,870	19%	4,324	17%	+0%	+13%
Capital	4,512	17%	4,512	17%	4,512	18%	+0%	+0%
Total Liabilities	14,863	56 %	13,739	52 %	13,853	56%	+8%	+7%
Total Equity	11,706	44%	12,229	48%	11,046	44%	-12%	+6%





Consolidated Statements of Cash Flows

Unit: NT\$ M

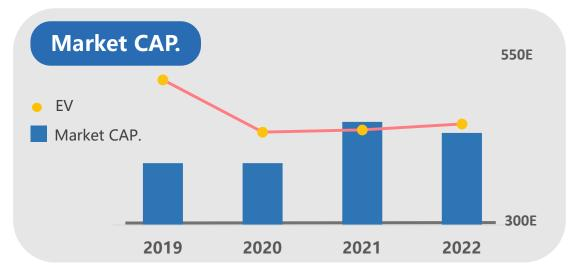
項目	2 Q 23	1Q23	2Q22
Beginning Balance	5,994	5,153	5,022
Cash from operating activities	(484)	1,347	665
Capital expenditures	(390)	(232)	(418)
Short-term loans	(284)	1,469	(540)
Long-term loans	288	(1,612)	(40)
Investments and others	135	(132)	(13)
Ending Balance	5,259	5,993	4,676
Free Cash Flow	(874)	1,115	247

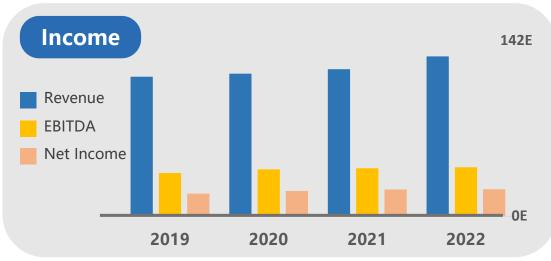
^{*}Free Cash low=Cash from operating activities-Capital expenditures

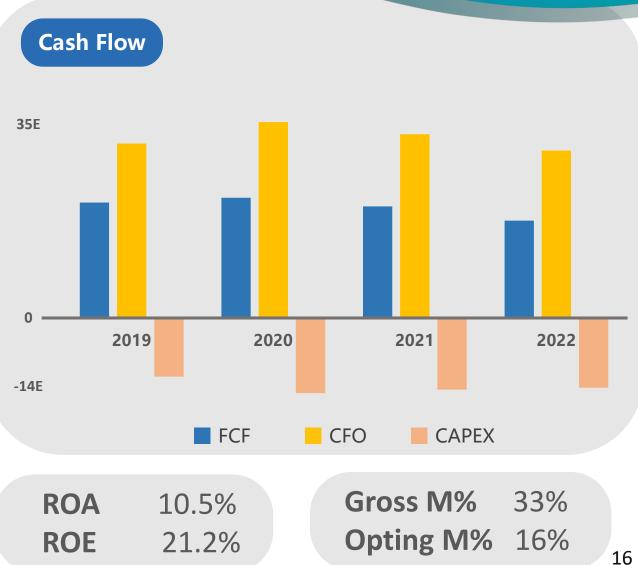




Key Financial Indicators











High Dividend Payout Ratio

Year	2015	2016	2017	2018	2019	2020	2021	2022
Cash	4.0	4.0	3.5	4.0	4.0	5.0	5.0	5.0
Yield (%)	4.4	4.4	3.9	4.5	4.6	5.8	5.3	4.9
Pay Out Ratio (%)	85.5	285.7	70	86.2	82.5	92.3	87.2	85.5







Business Outlook

Smart Security

Smart Life

> Smart Business

Technology

Life

中保科技


SECOM

Smart City





Smart Security



1986		1995		2001		2018		2021
Establish TITAN STAR	Coo	nnical peration SECOM	Taiw Gro	van Secom up	Man Prod	ufactor IOT uct	Αu	vest Itomated Oduction Line
Import Sensor of Security Equipment		uce Sensor of rity Equipment		uction Center Group	of Mass Produ	Production of luct		ild a New ctory



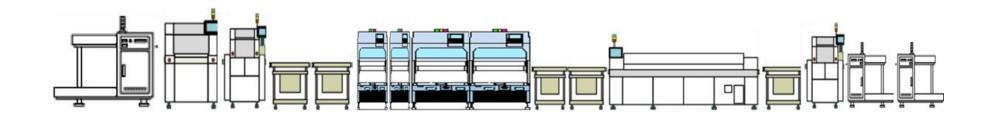


TITAN STAR

Automated Production Line

Original Equipment Manufacturer (OEM)

Synchronization of New Product Trends







Smart Life







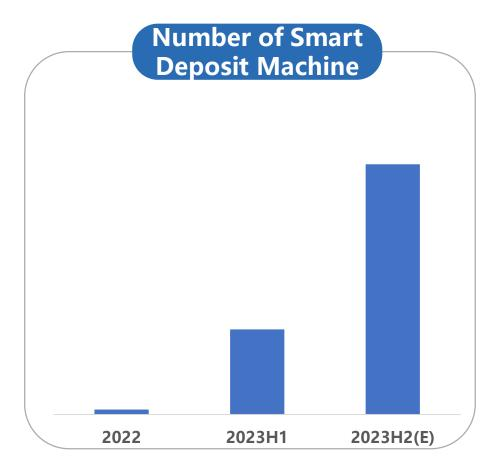




Smart Business - Fintech

Fintech Maintenance Remittance 立保保全 Analysis /lachin Optimize Pay the bill the service Customer **Smart Deposit** Machine










Smart City-Traffic Enforcement Camera









Smart Transportation - Smart Parking

Intelligent
Parking Bollard





Paperless Parking Bill



Automatic Number Plate Recognition

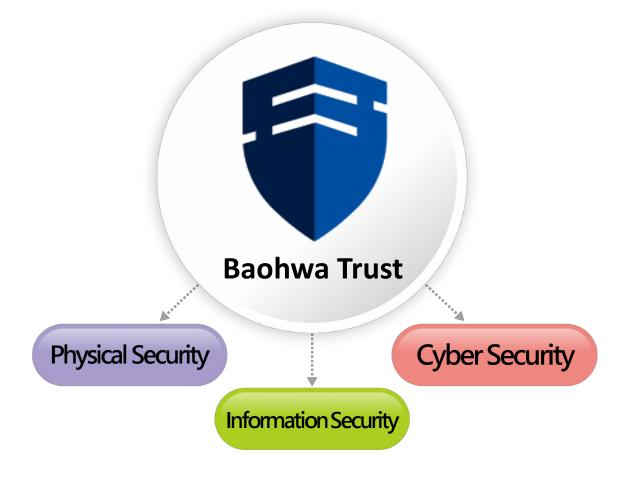






Information Security

Build the safe and reliable AIoT life.



Target Customer

Smart City, Community, Home

Digitally Transforming Government and Enterprise

Small and Medium Enterprise

IoT Device Supplier







中保科技集團 WE ARE THE FUTURE





