

Investor Conference Financial Results

2022.05.27

Ticker Symbol: 9917

Disclaimer



- The contents of this presentation have been prepared in accordance with the audited financial statements, and the financial statements have been prepared in accordance with IFRS, and the complete contents and data are based on the financial statements.
- The actual results of operations, financial condition and results of operations
 of the Company in the future may differ from the forecasted information. This
 may be due to a variety of known or unknown risks or uncertainties.
- Except as required by law, the Company is not obligated to proactively update the presentation of its future outlook in response to the generation of new information or the occurrence of future events.





Agenda

- ▶ 01 Welcome Remarks
 Frank Lin, Vice Chairman
- Financial Results of 2022Q1
 Kim Chang, Spokesperson
- ▶ 03 Business Outlook
 Frank Lin, Vice Chairman
- ▶ 04 Q&A





Welcome Remarks

- Group Profile
- Revenue Distribution

中保科技集團

智慧商業



中保科技集團 TAIWAN SECOM GROUP



() 中保防災科技





Mycasa



衛星定位協尋服務





保華資安

智慧城市/智慧建築





立捷國際

立保保全





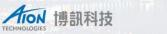


쌪 國與保全





▼ 國雲保全



國的保全



國雲樓管





國 國 傳車





● 中保防災科技



智慧居家/智慧個人







4 復興空廚







盆 立偉電子



沙永潤食品

有戲娛樂



中保資通

MyVITA




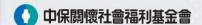
中保好生活



泰舜實業

社會回饋







Group Profile







Listed on TWSE in 1993

TICKER: 9917



Over 30 Affiliated Companies across the Group



Market Value NT\$49.4B (2022.04.30)



Total Revenue NT\$14.1B in 2021



Served more than 600,000 customers

Revenue Distribution SECOV 9% 3% 7% 3%3% 30% 38% 21% 40% 2025 20% 2022 2021 16% 35% 10% 17% 16% 16% 15%

Logistics

Smart City

Dining Services

Security System

Stationed Guarding

Others

Service Capacities







Category	Company	Clints
F&B	Ching-Dian Tech Co., Ltd. Transasia Catering Services Co., Ltd. Living Plus Food & Beverage Co., Ltd.	140,000 members
Healthcare	Lee Way Co., Ltd.	20,000 AED Units
Living	Taiwan Secom Co., Ltd. Leebao Security Co., Ltd. Gowin Building Management and Maintenance Company	230,000 Accounts 10,000 ATMs 250 Managing Buildings
Parking & Logistics	Gowin Parking Co., Ltd./ Goldsun Express & Logistics Co., Ltd.	200,000 parking spaces 20,000 board storage spaces



A comprehensive service and transportation network throughout Taiwan

Category	Company	Number
Armor Cash Carrier	Leebao Security Co., Ltd.	330
Security Service Vehicle	Taiwan Secom Co., Ltd.	330
Service Bikes	Taiwan Secom Co., Ltd. /Gowin Building Management and Maintenance Company	880
Dump Truck	Goldsun Express & Logistics Co., Ltd. /Goldsun Co., Ltd.	350
Concrete Mixer Truck	Goldsun Co., Ltd.	340
	Total	2,230





2022Q1 Financial Results

- Financial Statements
- Revenue of Core Businesses of Taiwan Secom Group
- Dividend Policy

Consolidated Income Statements

					Unit: NT\$ M
	2022Q1	2021Q4	2021Q1	QoQ%	YoY%
Sales	3,740	3,727	3,537	0%	6%
Gross Margin	1,215	1,272	1,279	-4%	-5%
Gross Margin Rate %	32%	34%	36%	-2 %	-4%
Operating Expenses	636	595	589	7%	8%
Operating Expenses Rate %	17%	16%	17%	1%	0%
Operating Profit	579	677	690	-15%	-16%
Operating Margin Rate %	15%	18%	19%	-3%	-4%
Net Income	707	721	600	-2%	18%
Net Income Rate %	19%	19%	17%	0%	2%
EPS	1.59	1.61	1.33	-1%	20%

Consolidated Balance Sheets

								Jnit: NT\$ M
	2022 03.31	%	2021 12.31	%	2021 03.31	%	QoQ%	YoY%
Cash and Cash Equivalents	5,022	20%	4,665	20%	5,864	24%	8%	-14%
Investments accounted for using equity method	4,490	18%	4,112	17%	3,853	16%	9%	17%
Property, Plant and Equipment	7,515	31%	7,178	30%	7,000	29%	5%	7%
Total Assets	24,778		23,613		24,148		5%	3%
Long-term & Short-term Loans	4,904	20%	3,736	11%	4,468	19%	31%	10%
Capital	4,512	18%	4,511	19%	4,512	19%	0%	0%
Total Liabilities	11,928	48%	11,594	49%	11,826	49%	3%	1%
Total Equity	12,849	52 %	12,019	51 %	12,323	51 %	7 %	4%

Consolidated Statements of Cash Flow

Description	2022Q1	2021Q4	2021Q1
Cash Flows from Operating Activities	(21)	1,910	160
Cash Flows From Investing Activities	(657)	(454)	(417)
Cash Flows from Financing Activities	1,035	(1,319)	612
Net Increase in Cash and Cash Equivalents	356	136	354
Cash and Cash Equivalents at Beginning of Year	4,665	4,529	5,509
Cash and Cash Equivalents at End of the year	5,022	4,665	5,864

Unit: NT\$ M

Significant Financial Ratios

					1.0
	2022Q1	2021Q4	2021Q3	2021Q2	2021Q1
Profitability Indicators					
ROA	3	3	3	3	3
ROE	6	6	6	5	5
Gross Margin Rate	32	34	36	36	36
Operating Margin Rate	15	18	19	19	20
Net Income Rate	19	19	18	18	17
Growth Indicators					
Revenue Growth	0	9	-1	-2	7
EPS Growth Rate	-1	14	0	5	10
Solvency Indicators					
Current Ratio	106	123	144	123	163
Quick Ratio	91	106	119	106	138
Debt Ratio	48	49	51	56	49
Corporate Value Multiplier					
EV/EBITDA	46	46	44	44	43

Revenue of Core Businesses of Taiwan Secom Group

Unit: NT\$ M

Name/Main Business	Revenue			QoQ%	YoY%
Name/Mam Business	2022Q1	2021Q4	2021Q1	QUQ70	10170
Taiwan Secom Co., Ltd Security System Service	1,769	1,925	1,729	-8%	2%
Kuohsing Security Co., Ltd Buildings Security Guarding Service	316	314	321	1%	-2%
Gowin Building Management Co., Ltd Building and Parking Management	460	466	418	-1%	10%
Goldsun Express & Logistics Co., Ltd Sand and gravel transport & Logistics	246	292	261	-16%	-6%
Lee Bao Security Co., Ltd Cash in transit and ATM Services	378	341	333	11%	14%
Goyun Security Co., Ltd Buildings Security Guarding Service	237	223	217	6%	9%
Brightron Technology and Engineering Co., Ltd Electrical and Mechanical Engineering, Fire	82	104	64	-21%	28%
Lee Way Electronics Co., LtdAED and Healthcare Services	72	79	64	-9%	13%

High Dividend Payout Ratio



Year	2014	2015	2016	2017	2018	2019	2020	2021
Cash	3.5	4.0	4.0	3.5	4	4	5	5
Stock	0.15	0	0	0	0	0	0	0
Pay Out Ratio (%)	79.0	85.5	285.7	70	86.2	82.5	92.3	87.2







Business Outlook

- Good Life for Communities
- All-Inclusive Solutions for the Stores
- New Trend : Smart City
- ESG for Beautiful Future

Good Life for Communities









樓下我守護

Good Life - Service is online!



Aim to become the largest life service management platform in Taiwan







Good Life APP

It represented Taiwan Secom Group has entered The innovative life service platform integrates OMO.



Life Solutions

Full range of services from "hardware" to "community cloud software" to bring new growth momentum.



Expanding the Number of Households Customers

There will be 1,500 communitybased services throughout Taiwan, benefiting more than 25,000 households.

All-Inclusive Solutions for the Stores





智慧商店解決方案

數位管理系統



智慧控制鐵捲門



各式偵測感知器材















資訊安全防護服務



確保財產安全

智慧防盜保全系統









智慧影像監控系統









情境連動的電子鎖

掌握每個門出入狀況

Dr.ID 門禁考勤管理系統





19

All-Inclusive Solutions for the Stores

Coming Future

We will try to join all the

customers of Taiwan Secom

Group on the shared

platform, and to be the

consultant for customers'

business opening plans.



Extand the Service, Build Smarter City





Smart Individuals

Minibond A-GPS **Location Assiatance** Service

Smart Elderly Care



Smart Homes



AED Equipment

Unmanned Security

Smart door locking

Wireless Heat and Smoke Detector



Smart Business

Secom UTM Inter Security

Cloud POS Store Management System

CCTV Monitor



Digital Service experiences

> Integrated **E-Commerce** platform

> New Retail **O2O Service**



Smart Building

Integrated E&M **Engineering Solution**

Smart Parking



Smart City

Large Perimeter **Security Management**

Smart Traffic Network

Smart Disaster Prevention Solutions

Secom Smart City – Case Introduction



2008 till today

2013 till today

2015 till today

2016



Central Taiwan Secience Hsinchu Secience Park, Security Park, Security **Surveilance and Control Management** Management



Surveilance and Control



Songshan Airport, Boundary Security Surveilance System



Hsinchu City Government, Security **Surveilance and Control Management**

Secom Smart City – Case Introduction



2019




Hsinchu Al Park

2020-2021



Kaohsiung City Government 5G Smart Streetlight project

2021-2022



New Taipei City 、Kaohsiung City Government Smart Life Application project

ESG for **Beautiful Future**







Combine safety and technology to be net zero emissions.



Carbon Neutral become the talk of the town worldwide























































EV100

RE100

EP100

Sunseap Solutions Taiwan Limited helps corporations to make safer, smarter and carbon-free transformation of energy come ture.

TAIWAN SECOM is the Expert of Managing Energy

Plan



Management Solution

- **Energy Storage System**
- **Uninterruptible Power System**
- **Energy Management System**
- **Electric Vehicle Charging Station and Eco-friendly System Installing Service**

Create Store Use

Installation

Maintain

Store Energy





Energy Storage System

- Renewable generating system : four solar panels input.
- Balance the supply and damand: commercial power input.
- 12kW battery
- 5.5kW output
- Auto Transfer Switch

Taiwan Secom is your guard of energy.

Use energy



Charging Station



Sites



The Sales of Electric Vehicle Grow Strongly in Taiwan on 2022.



2022

vehicle sales worldwide

EV sales worldwide

2023

+2.4%

+33.7%

year	Forecast of the all the vehicle sales worldwide	Forecast of the EV sales worldwide
2022	90,329,000	12,897,000
2023	92,496,000	17,244,000

The sales of EV grow strongly in Taiwan







中與保全科技

Your Smart Life Partaner





Q84A



THANK YOU